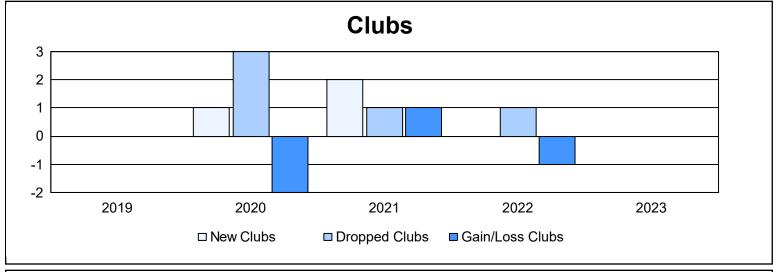
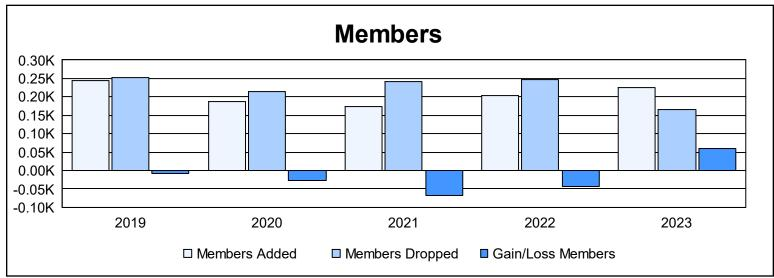
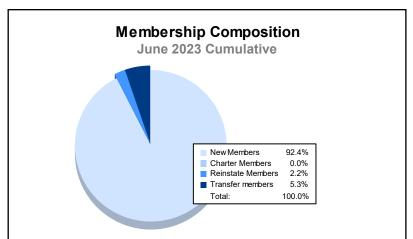
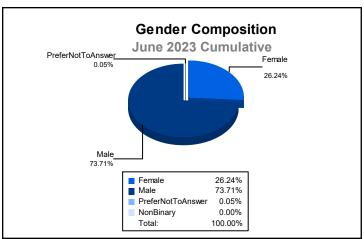
District 1 J As of June 2023 Cumulative

Year	New Clubs	Dropped Clubs	Gain/ Loss Clubs	New Members	Charter Members	Reinstate Members	Transfer Members	Total Member Added	Total Members Dropped	Gain/ Loss Members
2018-2019	0	0	0	216	1	11	16	244	253	-9
2019-2020	1	3	-2	147	23	8	10	188	215	-27
2020-2021	2	1	1	120	42	3	9	174	241	-67
2021-2022	0	1	-1	183	2	11	8	204	247	-43
2022-2023	0	0	0	208	0	5	12	225	165	60
Average	1	1	0	175	14	8	11	207	224	-17









MBR0065 Page 2 of 2 5/10/2024 0:27:03PM